

FULL PORT 120° PORTED "PIGGABLE" 3-WAY ROTOR VALVE TRI-CLAMP ENDS



Quality Controls, Inc.

200 TILTON ROAD NORTHFIELD, NEW HAMPSHIRE 03276

PHONE: (603) 286-3321 ● FAX: (603) 286-7648 ● WEB: <u>www.qcivalves.com</u>


The QCI Full Port 120° "Piggable" 3-Way Rotor Valve is designed for applications where it's long radius flow passage minimizes the pressure drop across the valve and allows the passage of a pipeline "pig". This valve replaces cumbersome piping arrangements and offers an efficient "piggable" piping system. Major advantages of an efficient "piggable" piping system include:

Shorter Duration CIP or Steam Sterilization Cycles - The majority of product buildup is removed by the "pig", which allows for a shorter duration cleaning cycle. Pipeline "pigging" minimizes the vast expense of generating steam for sterilization by mechanically removing buildup from the line prior to sterilization. Thus, shorter cleaning cycles = longer production cycles.

Product Recovery - "Pigging" allows for a high percentage of product to be recoverd by mechanically cleaning the pipeline. Recovered product contamination, by CIP solutions or steam sterilization, is eliminated.

Waste Disposal - Maximizing uncontaminated product recovery, minimizes the costly disposal or reprocessing of contaminated product.

The QCI Full Port 120° "Piggable" 3-Way Rotor Valve is also an excellent choice for applications, such as viscous fluids or slurries, where the hard 90° turn of a standard 3-way valve is restrictive to that application.



Typical Parts 120° Ported "Piggable" 3-way Valve

(2½" Valve Size Shown)

- 1. Valve body
- 2. Rotor
- 3. Top cover
- 4. Handle
- 5. Washer6. Hex nut
- 7. Hex head bolt
- 7. TICK HEAD DOI
- 8. Ported Seal
- 9. Body o-ring 10. Stem o-ring
- 11. Bottom rotor washer (not shown)
- 12. Top rotor washer
- 13. Cover o-ring
- 14. Seal o-ring
- 15. Solid Seal (not shown)
- 19. Bottom Cover

Items 16 thru 18 n/a

DESIGN ADVANTAGES:

Piggable - Allows the passage of a pipeline "pig".

Full Port To The Pipe I.D. - The inside diameter of the port is constant with the inside diameter of the tube. This eliminates areas for the "pig" to hang up on or product to buildup. Full Port to the Tube I.D. minimizes the pressure drop across the valve, which offers higher CV valves.

120° Porting/Long Radius Flow Passage - The radius of the sweeping flow passage in the rotor, matches the long radius tube elbow (rad. = $1\frac{1}{2}$ x port dia.). This eliminates the hard 90° turn of a standard 3-way valve.

One Piece Rotor & Stem - The one piece construction eliminates a source of wear and repair common to the typical ball valve design. This construction eliminates stem leakage problems.

Cavity Free - The independent Leaf Seal design eliminates the large cavities common to the typical ball valve. The Leaf Seal design also eliminates the need for cavity fillers, which still create stagnant seams for product to get into.

Maintenance Free - No adjustments or lubrication required.

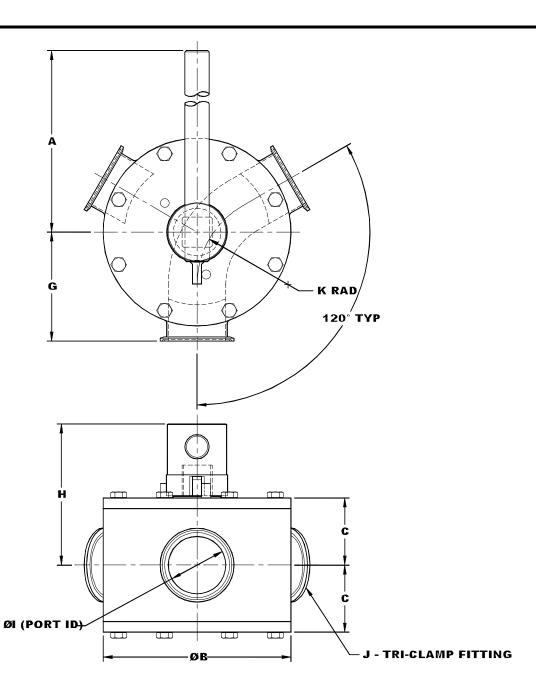
Self Lubricating - The independent Leaf Seal design eliminates the need for lubrication.

Self Cleaning - The wiping/agitation action generated by the rotation of the Leaf Seals along with the Rotor, Breaks up material and wipes it free.

Top Entry - The ability to remove all internal parts through the top of the valve eliminates removal of the valve from the pipeline, should servicing be required.







PIGGABLE VALVES - 120° PORTING									
VALVE SIZE	TUBE SIZE	А	В	С	G	Н	I	J	К
2½"	2"	12.00	6.50	2.37	3.88	4.15	1.870	2"	3.00
3"	2½"	18.00	7.75	2.77	4.50	5.82	2.370	2½"	3.75
4"	3"	24.00*	10.00	3.64	5.66	6.84	2.870	3"	4.50
6"	4"	30.00*	13.50	5.25	7.40	8.41	3.834	4"	6.00
8"	6"	36.00*	18.00	6.50	10.00	11.81	5.782	6"	9.00

Dimensions may vary due to design changes. For exact dimensions contact factory.

* Manual handle lengths do not meet OSHA maximum pull requirements. Other options are available to meet this requirement.





Specifications:

End Connections: Tri-Clamp® Fittings (other end connections available upon request).

Pressure Rating: 250 PSI @ 70° Fahrenheit

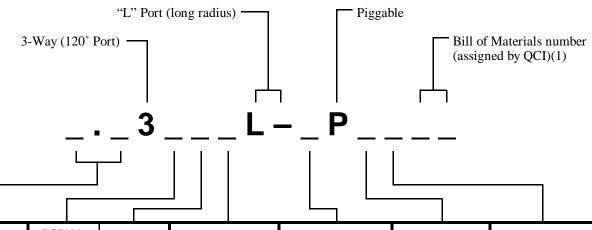
Temperature Rating: -15° to 150° Fahrenheit (Standard/Virgin TFE seals)

-15° to 200° Fahrenheit (Standard/Reinforced TFE seals)

Other temperature ratings available upon request.

Actuation: Valves are available with manual lever, gear operator, and pneumatic or electric actuator.

Valve Ordering Information



VALVE SIZE (2)		BODY & COVER	ROTOR	O-RING MATERIAL	SEAL MATERIAL	FLANGE TYPE (2)	VALVE OR REPAIR KIT DESIGNATOR
	PIPE SIZE	MATERIAL		O-KING MATERIAL	SLAL WATERIAL		
2.5 = 2½" 3.0 = 3" 4.0 = 4" 6.0 = 6" 8.0 = 8"	2" 2½" 3" 4" 6"	2 = 316 Stainless Steel 3 = Carbon Steel 4 = Special Alloy (available upon request)			V = Virgin TFE R = Reinf. TFE D = Acetal P = Cbn. Filled TFE Z = Special Material	T = Tri-Clamp® Q = Special Ends	X = Valve K = Valve Repair Kit (4)

- (1) The bill of materials number would remain the same for valve or repair kit, only the designator would change.
- (2) See dimensional chart on previous page for corresponding valve size/pipe size.
- (3) TFE body and cap o-rings, FKM stem and seal o-rings.
- (4) The valve repair kit contains all of the spare parts recommended by QCI.
- Tri-Clamp ®, is a registered trademark of Alfa Laval, Tri-Clover Division

PORTING						
Position 1*	Position 2*	Position 3**				
CBB	C	C B				

VALVE TORQUE CHART							
VALVE SIZE	2½"	3"	4"	6"	8"		
TORQUE RATING	1000"#	1200"#	2500"#	5000"#	10000"#		
The torque ratings listed are constant.							

*Optional (consult factory)

*Standard (common inlet & 2 outlets)

Quality Controls, Inc.

200 Tilton Road Northfield, NH 03276 Phone: (603) 286-3321 Fax: (603) 286-7648

Web: www.qcivalves.com

Distributed By:

