

2 & 3-WAY SANITARY END ROTOR VALVES





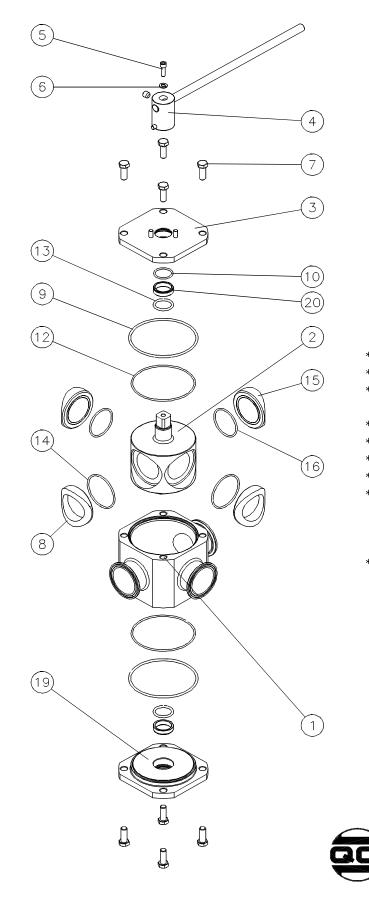
200 TILTON ROAD NORTHFIELD, NEW HAMPSHIRE 03276 PHONE: (603) 286-3321 !! FAX: (603) 286-7648 !! WEB: <u>www.qcivalves.com</u> Tired of using sanitary valves that have low operating capabilities (25 psi and 100°F.), and still leak? Tired of using valves in a sanitary service that have many parts, are difficult to clean, require adjustments frequently, and are costly to repair? Tired of using valves that have reduced port or flow obstructions? Then QCI offers an alternative solution for your current valving needs; QCI is developing a new line of 2 and 3-way sanitary valve. These valves are being developed as an alternate to the plug and shutter type valves currently used in the sanitary industry. The QCI Sanitary Rotor valve has many features and benefits above the plug and shutter type valves, which include:

- Full port, no flow obstructions.
- Higher pressure and temperature capabilities.
- Easily cleaned and maintained for COP service.
- Low torque, easy to manually operate or actuate.
- Dual o-ring stem seal for increased sealing reliability.
- Dual trunnion rotor design, great for use in high-cycle filling machine applications.
- Replacement parts available that are affordable, and as easy to install as the valve is to clean.
- Made in the USA by a manufacturer with over 40 years experience in sanitary valving.
- Available in the following Flow Patterns:

DODTING	2-WAY	3-W	/AY			
PORTING	S-	L-	T-			
Position 1		C	C			
Position 2			C B			
Position 3	N/A	N/A	C B			
Position 4	N/A	N/A	CBB			
 Notes: 1.) Starting with Position #1, the positions are shown in 90//increments, clockwise rotation. 2.) The QCI Multi-port Valves are designed for flow diversion, one common inlet/multiple outlets. For applications other than this, consult factory. 						



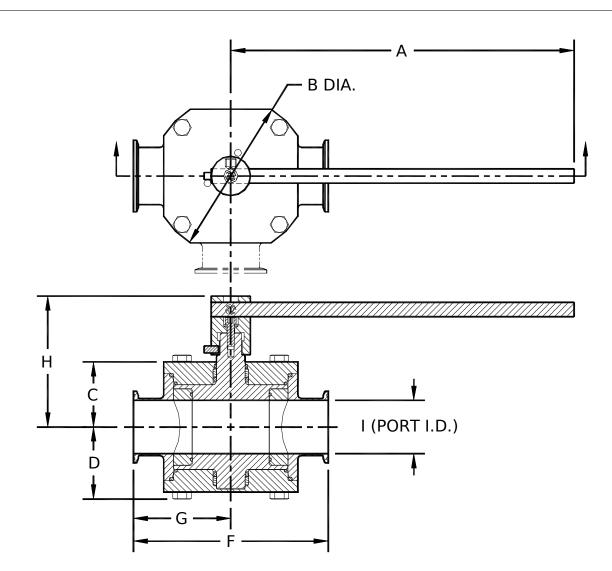




1" THRU 4" 3A VALVE						
3 WAY, ST STL, L ROTOR						
NO.	QTY.	DESCRIPTION				
1	1	BODY				
2	1	ROTOR				
3	1	TOP COVER				
4	1	HANDLE				
	1	HANDLE WASHER				
6	1	SOCKET HD CAP SCREW				
7	8	HEX HEAD BOLT				
8	2	SEAL, PORTED				
9	2	O'RING, BODY				
10	1	O'RING, STEM				
11	N/A	N/A				
12	2	WASHER O'RING				
	2	O'RING, COVER				
14	2	O'RING, PORTED SEAL				
15	2	SEAL, SOLID				
	2	O'RING, SOLID SEAL				
17	N/A	N/A				
18	N/A	N/A				
19	1	BOTTOM COVER				
20	2	ROTOR BEARING				
	1 2 3 4 5 6 7 8 9 10 11 12 13 14 15 16 17 18 19	3 NO. QTY. 1 1 2 1 3 1 4 1 5 1 6 1 7 8 8 2 9 2 10 1 11 N/A 12 2 13 2 14 2 15 2 16 2 17 N/A 18 N/A 19 1				

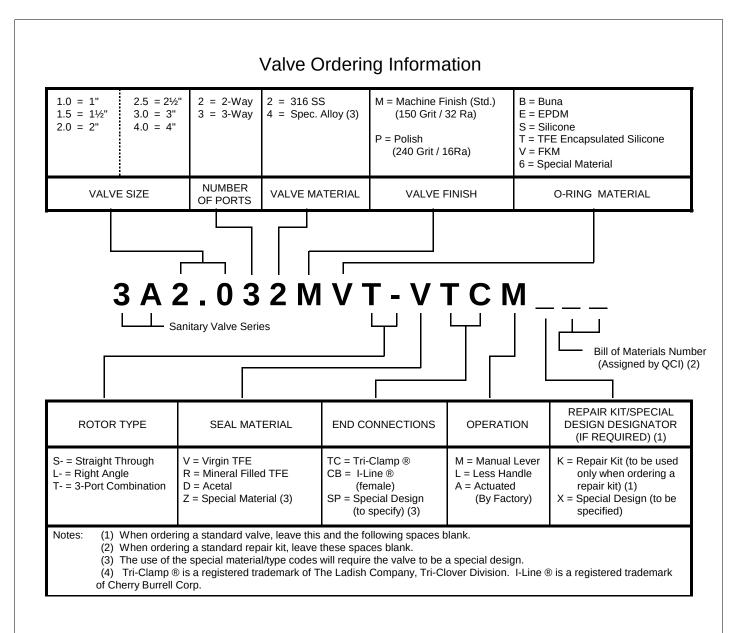
* RECOMMENDED SPARE PARTS (VALVE REPAIR KIT)

QUALITY CONTROLS, INC. 200 TILTON ROAD NORTHFIELD, NH 03276



SANITARY CLAMP END ROTOR VALVES, 2 & 3-WAY									
VALVE SIZE	А	В	С	D	F	G	н	I	
								S-, L-, T-	
1"	9.00	3.72	1.78	1.94	4.56	2.28	4.09	.870	
1½"	9.00	4.59	2.03	2.24	5.81	2.90	4.34	1.370	
2"	9.00	5.47	2.28	2.52	6.81	3.40	4.59	1.870	
2½ "	18.00	6.72	2.78	3.11	8.25	4.12	5.97	2.370	
3"	18.00	7.97	3.03	3.36	9.44	4.72	6.22	2.870	
4"	24.00	9.47	3.53	3.94	13.06	6.53	6.72	3.834	
Dimensions may vary due to design changes. For exact dimensions, contact factory.									







Quality Controls, Inc. 200 Tilton Road Northfield, NH 03276 Phone: (603) 286-3321 Fax: (603) 286-7648 Web: www.gcivalves.com Distributed By: